BUSINESS YEAR 2022/23 1st-3rd QUARTER

Investor Relations FEBRUARY 2023



voestalpine GROUP DEVELOPMENT BY 2022/23

- » Environment of BY 2022/23 was challenging so far: war in Ukraine, high energy prices and high inflation, logistic issues, supply chain problems, COVID-19 infections, etc.
- » Nevertheless, demand for voestalpine products stayed solid
 - » Unchanged strong demand in energy sector, further upswing in aviation industry
 - » Positive market environment in railway infrastructure & storage technology
 - » Automotive continued development largely stable with curbed car production due to supply chain issues
 - » Demand from consumer goods and construction industry slowed down after summer
- » Global footprint of voestalpine Group balanced developments
 - » Europe and North America: after strong start into BY 2022/23 slowdown of economic sentiment due to soaring inflation and significant increases in interest rates
 - » Brazil: solid economic development, additionally supported by stimulus packages of presidential elections
 - » China: zero-COVID-policy slowed economy over most of BY 2022/23, reopening started at the end of reporting period



DEVELOPMENT OF DIVISIONS



STEEL DIVISION

BUSINESS DEVELOPMENT

- » European steel market in general
 - » Volatile business environment in European steel sector after start of war in Ukraine
 - » Capacity curtailments of European steel mills helped balancing the market
 - » Strong destocking trends towards end of calendar year 2022
- » voestalpine Steel Division
 - » voestalpine Steel Division developed significantly more stable in comparison due to contract structure and focus on steel specialties
 - » After strong start of BY 2022/23, weakening demand trends in consumer goods and building industry
 - » Automotive industry with continued supply chain issues, but overall stable demand trend
 - » High demand from energy industry supports Heavy Plate business
- » Outlook for remaining BY 2022/23
 - » Roughly stable development in automotive expected
 - » Somewhat lower demand from consumer goods and building industries expected
 - » Ongoing positive trend in energy sector

voestalpine AG



STEEL DIVISION

FINANCIAL FIGURES Q1-Q3 BY 2022/23

€m	Q1 22/23	Q2 22/23	Q3 22/23	Q1-Q3 22/23	Q1-Q3 21/22	Delta in %
Revenue	1,826	1,611	1,504	4,941	3,901	+26.7
EBITDA	527	270	140	937	760	+23.3
EBITDA-%	28.8%	16.7%	9.3%	19.0%	19.5%	
EBIT	462	204	77	743	563	31.9
EBIT-%	25.3%	12.7%	5.1%	15.0%	14.4%	



HIGH PERFORMANCE METALS DIVISION BUSINESS DEVELOPMENT

- » Strong demand for special materials
 - » Ongoing upward trend in aerospace business
 - » Strong demand from oil & gas sector
- » Largely solid development in tool steel
 - » E-mobility driving demand in automotive
 - » Somewhat weaker demand in consumer goods, mostly in China due to zero-COVID-policy followed by high infection rates after policy change
- » Energy cost increase broadly passed on in Europe, but limited capability in oversea markets
- » Outlook for remaining BY 2022/23
 - » General slowdown of economy affecting tool steel business
 - » Continuing upward trends in aerospace and oil & gas sectors expected



HIGH PERFORMANCE METALS DIVISION

FINANCIAL FIGURES Q1-Q3 BY 2022/23

€m	Q1 22/23	Q2 22/23	Q3 22/23	Q1-Q3 22/23	Q1-Q3 21/22	Delta in %
Revenue	959	921	904	2,784	2,161	+28.8
EBITDA	146	101	78	324	270	+20.2
EBITDA-%	15.2%	10.9%	8.6%	11.6%	12.5%	
EBIT	108	-111	39	36	151	-76.3
EBIT-%	11.2%	-12.1%	4.3%	1.3%	7.0%	

voestalpine

ONE STEP AHEAD.

METAL ENGINEERING DIVISION

BUSINESS DEVELOPMENT

- Very solid business environment for Railway Systems
 - Rail deliveries in European core markets on high level
 - Good demand for turnout systems globally
- Continuation of trends in Industrial Systems business
 - Tubulars: strong demand from OCTG sector (oil and gas)
 - Wire Technology: easing dynamics after strong start into BY 2022/23
 - Welding: largely favorable market conditions
- Outlook for remaining BY 2022/23
 - Continued good demand in Railway Systems, usual seasonality over winter
 - Wire business softening due to ongoing supply chain issues in automotive industry and slowdown of economy
 - Strong demand in OCTG business (Tubulars) expected to continue
 - Somewhat softer demand in Welding due to overall weaking economic environment expected



METAL ENGINEERING DIVISION

FINANCIAL FIGURES Q1-Q3 BY 2022/23

€m	Q1 22/23	Q2 22/23	Q3 22/23	Q1-Q3 22/23	Q1-Q3 21/22	Delta in %
Revenue	1,042	1,076	1,077	3,195	2,473	+29.2
EBITDA	121	121	168	410	287	+43.0
EBITDA-%	11.6%	11.2%	15.6%	12.8%	11.6%	
EBIT	77	77	117	271	154	76.1
EBIT-%	7.4%	7.1%	10.9%	8.5%	6.2%	

voestalpine

ONE STEP AHEAD.

METAL FORMING DIVISION **BUSINESS DEVELOPMENT**

- Continued trends in Automotive Components business
 - Volatile call offs in Europe
 - Somewhat better development in North America, solid performance in China despite lockdowns
- Mixed developments in Tubes and Sections business
 - Demand from building industry weakened over course of BY 2022/23
 - Solid development in commercial vehicle sector
 - Unchanged strong demand from solar industry
- Excellent performance in Precision Strip and Warehouse & Rack Solutions business
- Outlook for remaining BY 2022/23
 - Broadly unchanged development in automotive industry expected
 - Tubes & Sections: continuation of current trends, overall positive development
 - Some slowdown of demand in Precision Strip business expected
 - Warehouse & Rack Solutions expected to continue on good level



METAL FORMING DIVISION

FINANCIAL FIGURES Q1-Q3 BY 2022/23

€m	Q1 22/23	Q2 22/23	Q3 22/23	Q1-Q3 22/23	Q1-Q3 21/22	Delta in %
Revenue	1,039	971	911	2,921	2,454	+19.1
EBITDA	114	85	79	279	281	-0.7
EBITDA-%	11.0%	8.8%	8.7%	9.5%	11.4%	
EBIT	78	48	44	170	170	+0.2
EBIT-%	7.5%	5.0%	4.9%	5.8%	6.9%	



FINANCIAL OVERVIEW Q1-Q3 BY 2022/23



voestalpine GROUP FINANCIAL OVERVIEW

	Q1-Q3 BY 2021/22** 2021/04/01-2021/12/31	Q1-Q3 BY 2022/23 2022/04/01-2022/12/31	Delta %
Revenue	10,504	13,585	+29.3
EBITDA	1,523	1,879	+23.4
EBITDA margin	14.5%	13.8%	
EBIT	955	1,140	+19.4
EBIT margin	9.1%	8.4%	
Profit before tax	901	1,053	+16.9
Profit after tax from continuing operations	706	770	+9.2
Profit after tax from discontinued operations	-8	94	
Profit after tax*	698	864	+23.9
EPS – earnings per share (euros)	3.81	4,46	+17.1

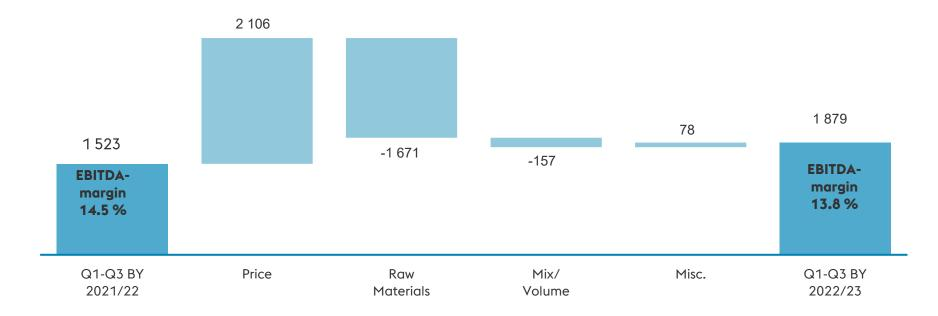
In millions of euros



^{*} Before deduction of non-controlling interests.

^{**} Q1-Q3 BY 2021/22 partially adjusted retrospectively.

voestalpine GROUP YoY DEVELOPMENT EBITDA Q1-Q3 BY 2022/23



In millions of euros

voestalpine AG

voestalpine

ONE STEP AHEAD.

voestalpine GROUP **DEVELOPMENT CASH FLOW**

Q1-Q3 BY 2021/22

Q1-Q3 BY 2022/23

2021/04/01-2021/12/31

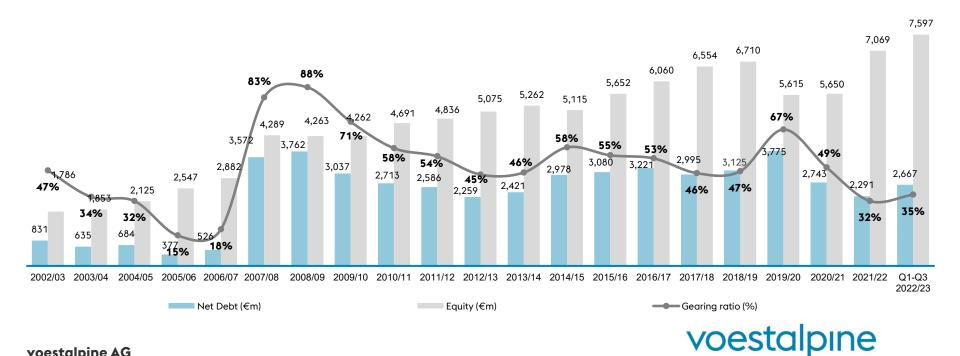
2022/04/01-2022/12/31

Cash flow from results	1,271	1,502
Changes in working capital	-877	-1,858
Cash flow from operating activities	394	-356
Cash flow from investing activities	-415	267
Free cash flow	-21	-89

In millions of euros



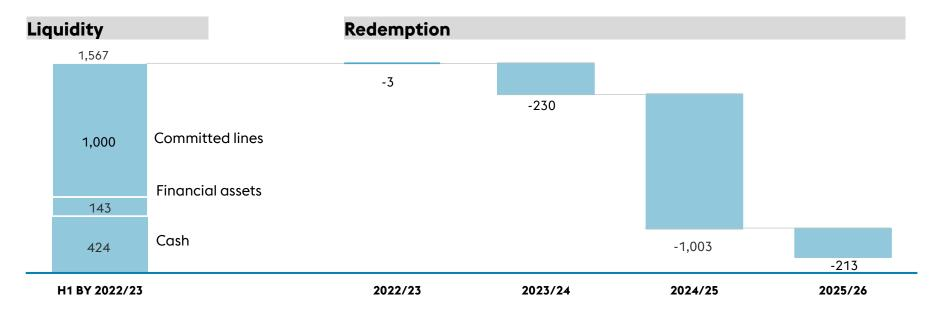
voestalpine GROUP DEVELOPEMENT GEARING RATIO



voestalpine AG

ONE STEP AHEAD.

voestalpine GROUP LIQUIDITY AND REDEMPTION SCHEDULE



In millions of euros

voestalpine AG

February 2023

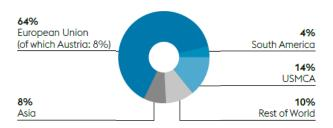
Investor Relations

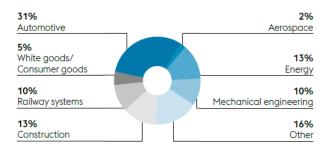


voestalpine GROUP OUTLOOK FOR REMAINING BY 2022/23

- » Very recently, recession fears diminished somewhat
 - » However, still high uncertainties in Europe, above all due to the Ukraine-war
 - » Only a mild recession if any is expected for North America at the moment
 - » Stable conditions in Brazil, but no clarity about future direction after elections
 - » COVID-Infection wave in China will likely impact economic activities in Q4 2022/23
- » voestalpine well positioned
 - » Aerospace and energy sectors expected to extend upward trends
 - » Unchanged solid demand in railway infrastructure, relatively stable trends in automotive & mechanical engineering industries expected
 - » Lower demand in consumer goods as well as construction industries expected to continue
- » EBITDA-forecast for entire BY 2022/23 of around 2.5 billion EUR
 - » The figure includes positive one-off effects from a potential land sale of 120 million EUR (contingent to administrative approvals)

REVENUE BREAKDOWN







voestalpine AG

INVESTOR RELATIONS

Peter Fleischer
T. +43/50304/15-9949
peter.fleischer@voestalpine.com

Gerald Resch T. +43/50304/15-3152 gerald.resch@voestalpine.com

