BUSINESS YEAR 2021/22 1st – 3rd QUARTER

Investor Relations February 2022



voestalpine GROUP BUSINESS ENVIRONMENT Q1-Q3 BY 2021/22

- » The first nine months of BY 2021/22 were characterized by a strong economic environment despite recurring COVID-19 infection waves
- » Other than China, Europe and North America decided against extensive lockdowns, supporting the positive economic momentum
- » Constraints in the global supply chains influenced the global economy and hit in particular the automotive industry
- » Raw material prices stayed volatile throughout the whole business year
- » Energy prices soared in Europe at the end of 2021
- » In this environment, voestalpine reached a new record in 9-months EBITDA



DEVELOPMENT OF DIVISIONS Q1-Q3 BY 2021/22



STEEL DIVISION BUSINESS DEVELOPMENT Q1-Q3 BY 2021/22

- » Weakness in automotive industry by and large compensated by strong demand from other market segments
- » Demand from oil and gas business (heavy plate) improved in the course of the business year
- » voestalpine contract structure lead to further price increases in Q3
- » Actual situation
 - » January automotive contracts closed
 - » European steel demand unbroken, automotive industry improved since turn of the year

€m	Q1 21/22	Q2 21/22	Q3 21/22	Q1-Q3 21/22	Q1-Q3 20/21	Delta in %
Revenue	1,322	1,395	1,589	4,306	2,956	+45.7
EBITDA	263	258	262	783	293	+167.1
EBITDA-%	19.9%	18.5%	16.5%	18.2%	9.9%	
EBIT	187	183	186	557	-120	
EBIT-%	14.1%	13.1%	11.7%	12.9%	-4.0%	

voestalpine

voestalpine AG

ONE STEP AHEAD.

HIGH PERFORMANCE METALS DIVISION BUSINESS DEVELOPMENT Q1-Q3 BY 2021/22

- » Demand for tool steel on good levels
- » Upturn in oil & gas and aerospace business in the course of the business year
- » High energy prices in Europe lead to temporary margin squeeze in Q3
- » Energy surcharges implemented
- » Actual situation
 - » Surging energy prices in large part passed on to customers
 - » Positive market trends continuing

€m	Q1 21/22	Q2 21/22	Q3 21/22	Q1-Q3 21/22	Q1-Q3 20/21	Delta in %
Revenue	704	721	736	2,161	1,634	+32.3
EBITDA	101	90	78	270	132	+104.9
EBITDA-%	14.4%	12.5%	10.6%	12.5%	8.1%	
EBIT	61	51	39	151	9	
EBIT-%	8.7%	7.0%	5.3%	7.0%	0.5%	



METAL ENGINEERING DIVISION BUSINESS DEVELOPMENT Q1-Q3 BY 2021/22

- » Solid demand in Railway Systems business, Q3 impacted by normal winter seasonality and increasing energy cost
- » Improving drilling activities in oil & gas driving demand for OCTG goods (Tubulars)
- » Wire Technology business affected by chip-shortage in automotive industry in Q3
- » Welding business unchanged well on track
- » Actual situation
 - » Sec. 232 switch to quota system supporting profitability in Tubulars since January 1st, 2022
 - » Wire business improving

€m	Q1 21/22	Q2 21/22	Q3 21/22	Q1-Q3 21/22	Q1-Q3 20/21	Delta in %
Revenue	801	814	858	2,473	1,960	+26.2
EBITDA	96	104	87	287	158	+82
EBITDA-%	12.0%	12.7%	10.1%	11.6%	8.0%	
EBIT	52	59	43	154	-7.8	
EBIT-%	6.5%	7.3%	5.0%	6.2%	-0.4%	

voestalpine

voestalpine AG

METAL FORMING DIVISION BUSINESS DEVELOPMENT Q1-Q3 BY 2021/22

- » Challenging conditions in Automotive Components business due to supply chain constraints
- » Tubes & Sections facing high demand in most market segments across the globe
- » Precision Strip continuing strong performance
- » Unchanged strong business environment for Warehouse & Rack Solutions business
- » Actual situation
 - » Improving order intake from automotive industry in early 2022
 - » Ongoing robust demand in other customer segments

€m	Q1 21/22	Q2 21/22	Q3 21/22	Q1-Q3 21/22	Q1-Q3 20/21	Delta in %
Revenue	826	792	836	2,454	1,759	+39.5
EBITDA	105	87	90	281	150	+87.3
EBITDA-%	12.7%	10.9%	10.7%	11.4%	8.5%	
EBIT	68	50	52	170	44	+283.7
EBIT-%	8.2%	6.3%	6.2%	6.9%	2.5%	

voestalpine

FINANCIAL OVERVIEW Q1-Q3 BY 2021/22



voestalpine GROUP FINANCIAL OVERVIEW

	Q1-Q3 BY 2020/21 2020/04/01-2020/12/31	Q1-Q3 BY 2021/22 2021/04/01-2021/12/31	Delta %
Revenue	7,971	10,896	+36.7
EBITDA	683	1,546	+126.4
EBITDA margin	8.6%	14.2%	
EBIT	-134	947	
EBIT margin	-1.7%	8.7%	
Profit before tax	-210	893	
Profit after tax*	-159	698	
EPS – earnings per share (euros)	-0.86	3.81	

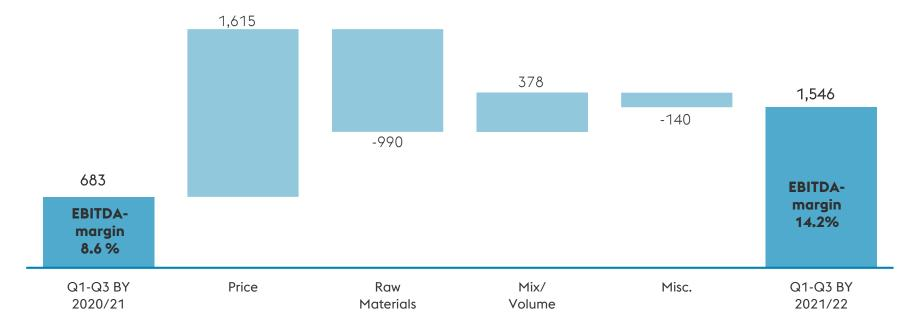
In millions of euros

voestalpine AG



^{*} Before deduction of non-controlling interests.

voestalpine GROUP DEVELOPMENT EBITDA Q1-Q3 BY 2021/22



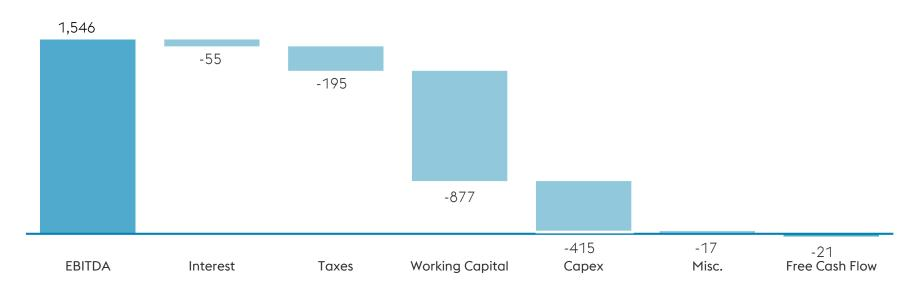
In millions of euros

voestalpine AG

Investor Relations



voestalpine GROUP FROM EBITDA TO FREE CASH FLOW Q1-Q3 BY 2021/22



In millions of euros

February 2022

voestalpine AG

Investor Relations



voestalpine GROUP DEVELOPMENT CASH FLOW

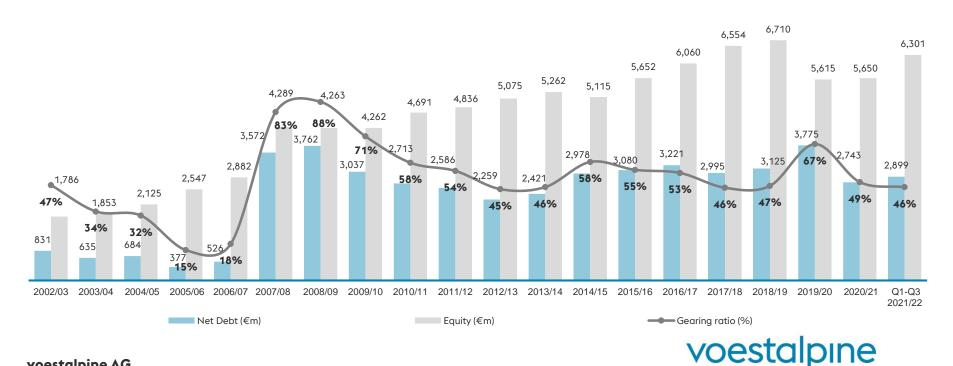
Q1-Q3 BY 2020/21	Q1-Q3 BY 2021/22
2020/04/01-2020/12/31	2021/04/01-2021/12/31

Cash flow from results	633	1,271
Changes in working capital	376	-877
Cash flow from operating activities	1,009	394
Cash flow from investing activities	-412	-415
Free cash flow	597	-21

In millions of euros



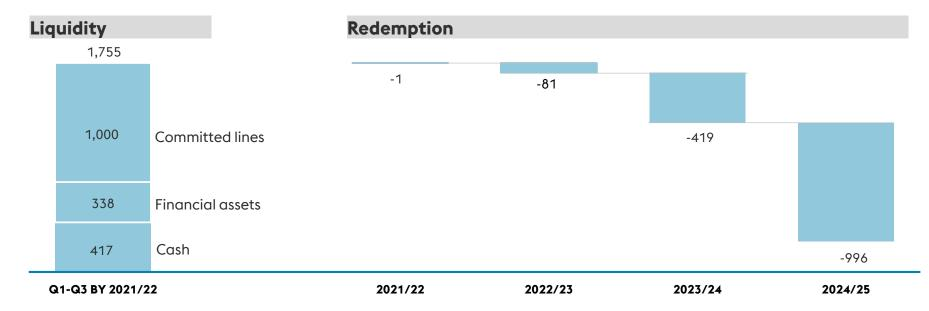
voestalpine GROUP DEVELOPEMENT GEARING RATIO



voestalpine AG

ONE STEP AHEAD.

voestalpine GROUP LIQUIDITY AND REDEMPTION SCHEDULE



In millions of euros as of 2021/12/31

voestalpine AG

February 2022 | Investor Relations



voestalpine GROUP **OUTLOOK BY 2021/22**

- Overall positive demand trends in core industries expected to persist
 - Supply chain constraints in automotive industry seem to have passed the trough
 - Extended recovery in energy and aerospace industries
- Expectations for BY 2021/22:
 - EBITDA now expected at the upper end of the communicated range, thus of up to EUR 2,200 million
 - Positive free cash flow generation of around EUR 500 million estimated
- voestalpine is fully committed to the Paris climate protection agreement



INVESTOR RELATIONS

Peter Fleischer T. +43/50304/15-9949 peter.fleischer@voestalpine.com Gerald Resch T. +43/50304/15-3152 gerald.resch@voestalpine.com

