



HIGH PERFORMANCE MOLD STEELS FOR INJECTION OF FIBER-REINFORCED PLASTICS


> voestalpine one step ahead.

voestalpine BÖHLER Edelstahl GmbH & Co KG www.voestalpine.com/bohler-edelstahl

HIGH PERFORMANCE MOLD STEELS FOR INJECTION OF FIBER-REINFORCED PLASTICS

Modern industrial parts production in mainly automotive and electronic industries is characterized by the trend to substitute metals by fiber-reinforced plastics. Being much lighter and therefore weight-saving, such plastic components help to reduce CO_2 emissions, which is a clear ecologic focus worldwide. Intricate geometries, thin wall-thicknesses and large areas of the parts are characteristics that call for a growing amount of glass or carbon fibers in the plastics to obtain sufficient stability.

Plastics reinforced by fibers tend to be much more abrasive than conventional plastics and thus may cause premature wear of an injection mold. In order to counteract excessive and early wear in molds, voestalpine BÖHLER Edelstahl is offering a wide variety of high-quality tooling steels that are setting new standards in the production of heavy-duty components made from fiber-reinforced plastics.



TRENDS AND REQUIREMENTS

- » New types of high performance plastics (GF, CF, fibre length, filler material)
- » Increasing wear resistance requirements on mold material
- » Increasing corrosion resistance of mold material (e.g. phosphoric flame-retardants)
- » Complexity of parts increased (light weight construction)
- » Increase productivity through shorter cycle times (thermal conductivity)
- » Higher closing pressures and processing temperatures

PLASTIC MOLDING

EXAMPLE OF "POLYMERIC LEIGHT WEIGHT CONSTRUCTION"



Prototype: Plastic steering case

- » Equal cost part made of 50% glass fiber reinforced PA (Ultramid® A3R) with metal inserts
- » Special FEM -Design modification
- » Service temperature: max. 125 °C
- » 50% weight savings

Source: ThyssenKrupp techforum 1/2014



Steering casing Al- HPDC part (Symbolic picture)

HIGH PERFORMANCE PLASTICS

AUTOMOTIVE INDUSTRY





PA66 - CF35

HOUSEHOULD INDUSTRY



PA66 - CF35



PC+ABS – GF40



PA6 – GF40



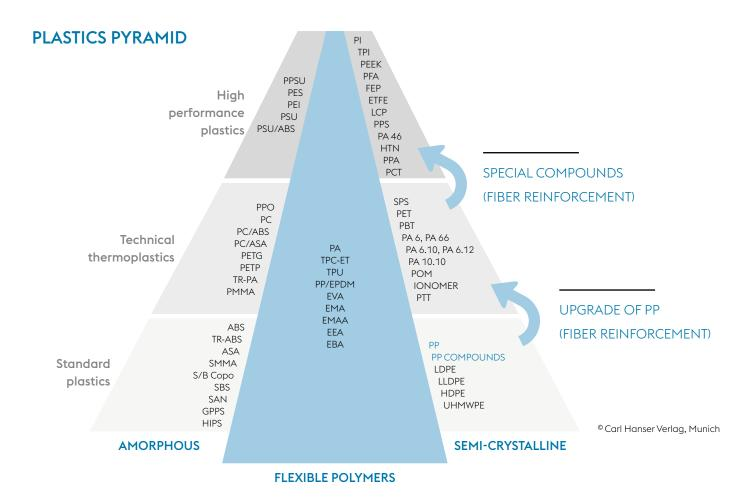
ELECTRONICS INDUSTRY



PBT – GF45

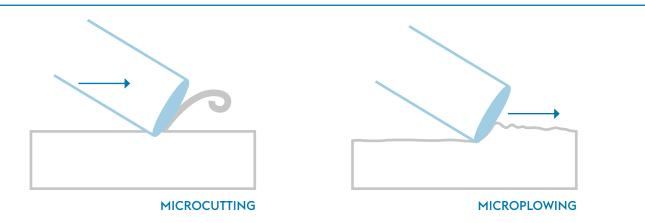


PA66 - GF30



WEAR MECHANISM

Fiber motion causes abrasive wear by

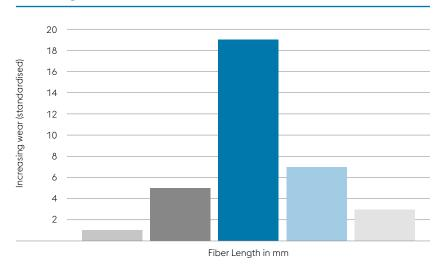


Beside glass fibers also glass balls, metal oxides (titanium oxide, chromium oxide), calcium carbonates, silica components (sand, quartz), ceramics are forcing abrasive wear.

Source: Department of Injection Moulding of Polymers, University of Leoben

INFLUENCING FACTORS

Fiber Length

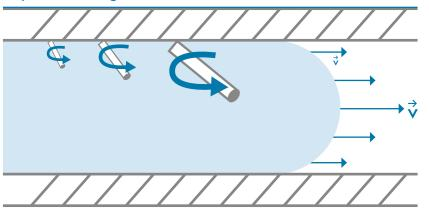


Typical fiber diameter: 10 μ m

- Length up to 200 µm
- 📕 200 μm < L < 500 μm
- 📕 500 μm < L < 1000 μm
- 📕 1000 μm < L < 2000 μm
- Length > 2000 μm

Source: Department of Injection Moulding of Polymers, University of Leoben

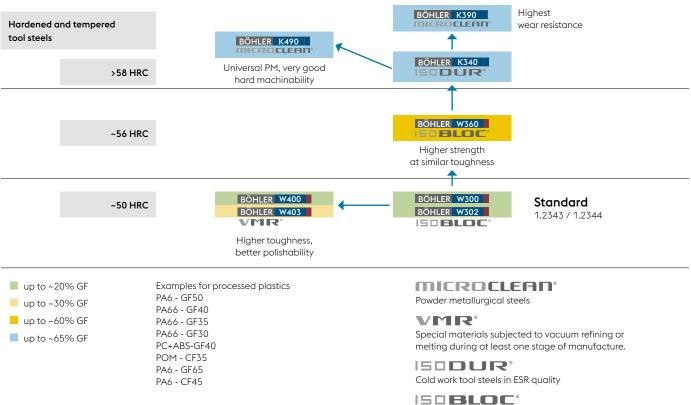
Polymer melt with glass fibers





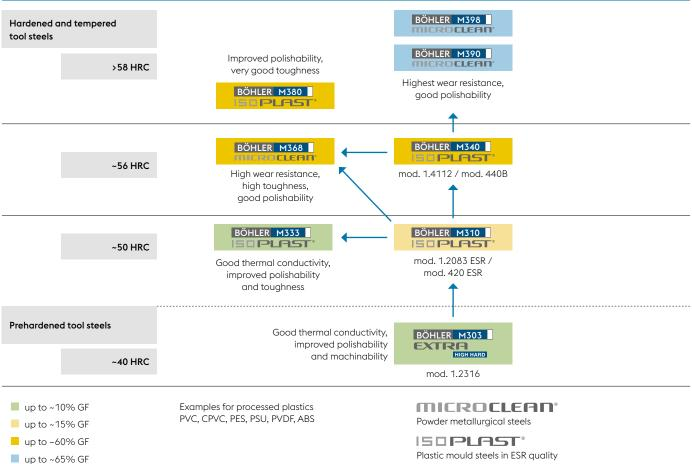
PRODUCT SELECTION – HIGH PERFORMANCE MOLD STEELS

Non corrosion resistant steels



Hot work tool steels in ESR quality with special heat treatment

BÖHLER grade	Chemic	al composi	tion in weigl	ht %		Others	Standard	Carbide vol-[%] hardened	Wear resistance
	с	Cr	Мо	Ni	V				
	0.4	5.0	1.3	0.4	-	-	1.2343 / H11	< 1	*
	0.4	5.2	1.4	1.0	-	-	1.2344 / H13	< 1	*
BÖHLER W400	0.4	5.0	1.3	0.5	-	-	1.2340 / ~H11	< 1	*
BÖHLER W403	0.4	5.0	2.8	0.7	-	-	1.2367	< 1	*
BÖHLER W360	0.5	4.5	3.0	0.6	-	-	-	< 1	**
BÖHLER K340	1.1	8.3	2.1	0.5	-	+Al, Nb	-	8.5	***
BÖHLER K490	1.4	6.4	1.5	3.7	3.5	+ Nb	-	10	****
BÖHLER K390	2.5	4.2	3.8	9.0	1.0	+ 2.0 Co	-	17	****



Corrosion resistant steels (minimum free chromium content in the matrix of 13 %)

EXTRA

Special property and/or achievement characteristics

BÖHLER grade	Chemico	al compositi	on in weigh	it %		Others	Standard	Carbide vol-[%] hardened	Wear resistance
	с	Cr	Мо	Ni	V				
BÖHLER M303 EXTRA HIGH HARD	0.27	14.50	1.00	0.85	-	+N	~1.2316	< 1	*
	0.24	13.25	+	+	+	+N	~1.2083 / ~420	< 1	**
BÖHLER M310	0.38	14.30	-	-	0.20	-	~1.2083 / ~420	1.5	**
BÖHLER M340	0.54	17.30	1.10	-	0.10	+N	-	ca. 8%	***
BÖHLER M368	0.54	17.30	1.10	-	0.10	+N	-	ca. 8%	***
	0.30	15.00	1.00	-	-	+N	1.4108	ca. 5%	***
BÖHLER M390	1.90	20.00	1.00	-	4.00	W=0.60	-	ca. 20%	****
BÖHLER M398	2.70	20.00	1.00	-	7.20	W=0.70	-	ca. 30%	****

HEAT TREATABLE, WEAR RESISTANT MOLD STEEL

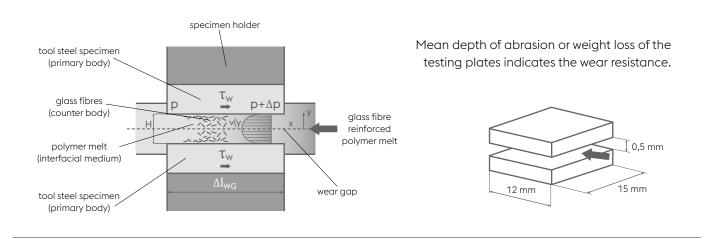


The wear is determined either by mass loss or volumetrically by 3D measurement of the sample surfaces before the test and after injection of, for example, 25 kg or 50 kg of glass fiber reinforced plastic molding compound.

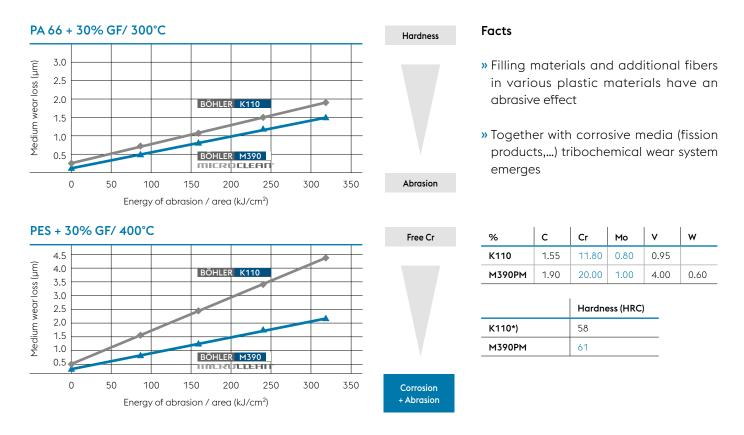
The wear apparatus for testing the abrasive / corrosive wear on the tribosystem polymer melt / steel is installed in the injection molding machine in the form of an injection molding tool. The wear samples, which have the same temperature as the melt, form a rectangular gap in which large local shear stresses and shear rates can be generated. The melt is injected through the wear gap and generates the material removal on the surfaces of the two wear samples (each $15 \times 12 \times 5$ mm). The entire dosing volume of the plasticized molding compound is injected at a defined injection pressure, defined injection rate and a specified melt temperature.

The wear is determined by the material removal (mg/cm²) or the material removal height (μ m) before and after injected a defined amount of plastic melt.

Small Plates Wear Tests



EFFECT OF CORROSION AND ABRASION – LABORATORY TEST RESULTS K110 VS. M390 MICROCLEAN, RESULTS FROM PLATES WEAR TESTS



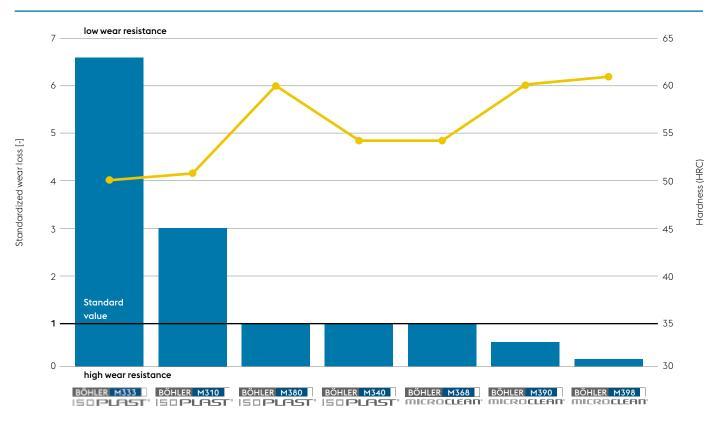
Beside wear and corrosion resistance further important factors to choose the right material are:

- » Tool design (complex/simple, deep/shallow cavity, ...)
- » Tool size
- » Surface requirements on the mold

Additional aspects are for instance dimensional stability, edge stability, machinability, ability for coating....

Detailed recommendations have to be checked case by case.

WEAR RESISTANCE WITH PLATE-WEAR TEST



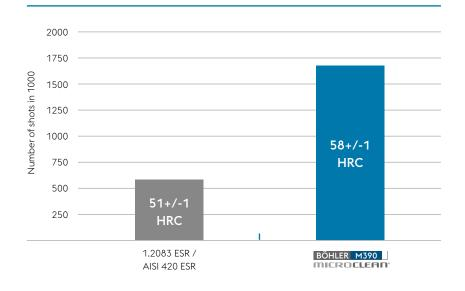
wear hardness

Glass fiber reinforced polymer melt: PA 66 + 50 % GF

CASE STUDIES

ELECTRICAL COMPONENTS BASE PLATES FOR RELAYS

BÖHLER M390 MICROCLEAN

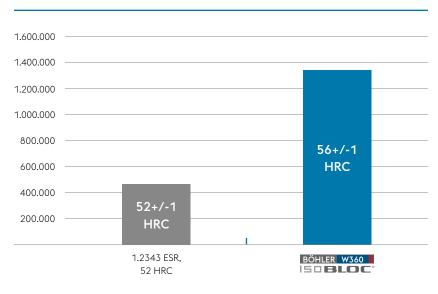




Processed material: PBT Vestodur X7212 NF + 45% GF Cause for tool damage: Wear

HOUSEHOLD COMPONENTS GEARS







Processed material: PA66 + GF35 Cause for tool damage: Wear



QUALITY LEVELS TECHNOLOGIES

Conventional Production

THE "STANDARD" MATERIAL FOR ORDINARY STRESS, NORMAL LEVEL WITH:

Structural conditions

Carbide distribution

Homogeneity

Individual carbides

Degree of purity

Toughness



Microstructure BÖHLER M303





Pressure Electro Slag Remelting Production

ISOPLAST' ISODUR' ISOBLOC'

IMPROVED SERVICE LIFE DUE TO:

Least possible inclusion content

Lower micro and macro segregation

Good homogeneity and a higher degree of purity

Homogenic structure throughout the entire cross-section and bar length

Producing larger bar dimensions at a constant carbide distribution

Uniform dimensional stability

Broad range of application owing to a high degree of toughness



Microstructure BÖHLER M340 in ESR quality

Powder Metallurgical Production

MICROCLEAN°

FOR THE HIGHEST DEMANDS:

Segregation free high performance steel

Finest carbide distribution

Highest metallurgical purity


Isotropic properties

Maximum wear resistance with a simultaneously higher toughness

High degree of hardness

Very good dimensional stability

High compressive strength



Microstructure BÖHLER M390 MICROCLEAN



voestalpine BÖHLER Edelstahl GmbH & Co KG Mariazeller Straße 25 8605 Kapfenberg, Austria T. +43/50304/20-7181 F. +43/50304/60-7576 E. info@bohler-edelstahl.at www.voestalpine.com/bohler-edelstahl

BW 150 EN - 03.2024

